







WELCOME TO SUNSAIL BVI's

"

Welcome to Tortola, arguably the most famous sailing destination in the world. Throughout the BVI, you'll find sheltered harbours, sun-soaked beaches, pirate bars and jaw-dropping shipwrecks. Give island life a go, and you won't want to leave. Relax and bask in the spectacular scenery; taste the French-Caribbean fusion cuisine; and explore the tiny villages scattered along the shores. During your holiday, the whole team will be doing their best to assist with whatever needs you will have. Enjoy your stay!

SHARE YOUR SUNSAIL EXPERIENCE

We love to see what you've been up to on your holiday. Share your photos on Facebook, Twitter and Instagram making sure to tag:
#sunsail @sunsailholidays #sunsail







TABLE OF CONTENTS

TORTOLA BASE	6
Marina and Road Town facilities	6
Time difference	6
Team contact numbers	7
Reception working hours	7
Out of hours arrival procedure	7
Transfers	8
Rent a car	8
Mariner Yacht Club Hotel	9
UPON ARRIVAL	10
Check in procedure	10
Boat briefings and Chart briefings	10
What can you do whilst waiting for your boat?	11
Provisioning	11
Restaurants; Island tour; Discovery Scuba Dive	12
Skippered charter	13
Luggage storage; Cool boxes; Barbecue	14
Music; Electricity; Dinghy safety	14
Ice; Mobile phones;	14
Renport rental; Refueling	14
Currency exchange, credit cards and banks	15
Yacht Damage Waiver and security deposit	15
Sail Caribbean Divers	15
Before sailing out	15
WHEN YOU RETURN TO BASE	17
Return to base Procedure	17
Before you leave your boat	17
USEFUL INFORMATION	18
Non-Sailing activities	18
Restaurants and tipping	18
Fishing; Diving & snorkelling	19
Mooring tips	20
Sailing area restrictions; Night sailing	22
Prevailing winds; Weather forecasts; Hurricane season	22
Sailing License	22
Sustainability; Emergency contacts;	25
Marine animals	26

DESTINATIONS & ITINERARIES	
FLOTILLA ITINERARIES	28
SUGGESTED ITINERARIES	30
Ten night route	30
Seven night route, Five night route	31
DESTINATION SPOTLIGHTS	32
Area segregation	32
Chapter One: 1 - 2.5 hours sailing	33
Salt Island	33
Norman island	34
Cooper island	34
Peter island	35
Chapter Two: 3 - 4 hours sailing	36
Jost van Dyke: White bay	36
Jost van Dyke: Great Harbor and Little Harbor	37
Diamond Cay and Sandy Cay	38
Soper's Hole and Cane Garden Bay, Tortola	39
Chapter Three: 3 - 4 hours sailing	40
Guana island	40
Scrub island and Marina Cay	41
Trellis bay, Beef island	42
The Dogs	43
Chapter Four: 4 - 5 hours sailing	44
Spanish town, Virgin Gorda	44
The Baths, Virgin Gorda	45
Chapter Five: 5 - 6 hours sailing	46
Leverick Bay	46
Saba rock, North Sound and Oil Nut Bay Nova, Virgin Gorda	47
Chapter Six: 8 - 9 hours sailing	48
Anegada	48



TORTOLA BASE MARINA

The Sunsail base in Tortola is located in Road Town, the capital of the island, just 30 minutes ride from the airport. It is a huge operation with over 300 yachts, offering bareboat, skippered and flotilla charter, and has bounced back from 2017 hurricane Irma with incredible speed. Although there is still plenty of infrastructural work waiting to happen, we are ready to accommodate all the guests looking for amazing sailing.

MARINA FACILITIES

The Mariner Yacht Club Hotel Amara Spa Air-conditioned shower facilities - next to reception area, open 24 h/day Electricity and water on the docks Ice on request Restaurants & Bar Swimming Pool Clothing shop, open daily Sail Caribbean Divers - open daily Yoga class, available on request Free Wi-Fi in the whole marina

ROAD TOWN FACILITIES

Banks ATMs Restaurants Supermarkets

TIME DIFFERENCE

- 4 hours GMT.

TEAM CONTACT NUMBERS

Customer Service 00 284 393 2405 (7:00 to 23:00 daily)

00 284 393 2442

Technical Support 00 284 346 0300 (8:00 to 17:00 daily)

Emergency Contact 00 284 346 4235

VHF ch. 12 - the base, in line of sight ch. 76 - the Marina Night Security

OUT OF HOURS ARRIVAL

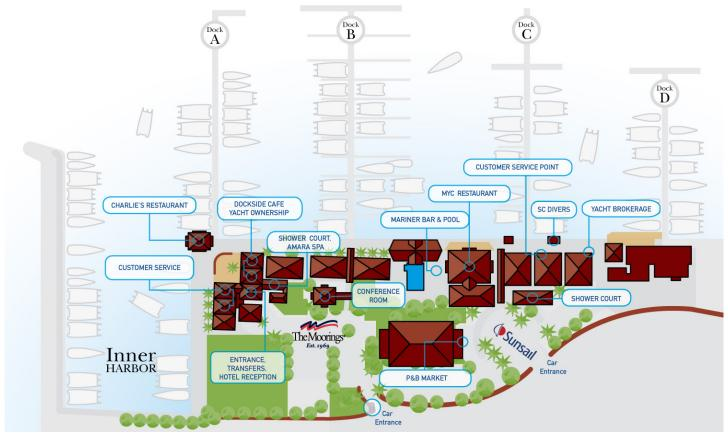
If you have provided arrival details later than 23.00, we always try to have our Customer Service Staff available. In case of out of hours arrival, the Security will make sure to show you to your boat.

Reception Office Hours 7 days a week

Oct - July 07.00 - 23.00

Aug - Sept 08.00 - 22.00





TRANSFERS

Sunsail can assist with arranging your transfers, so kindly send us your travel details where required. If you pre-book a transfer, the local driver will be advised of your name and arrival time, and carry a Sunsail sign to identify himself to you at pick-up location.

Transfers can be paid in advance while managing your booking with a Holiday Planner, or to the driver directly in cash. There is no sharing taxis in the BVI, the price of the ride is always per person:

From Tortola airport (EIS); 30 mins ride \$27 USD per person if 1 or 2 people

\$12USD per person if more than 2

people

From the ferry dock; 10 mins ride \$6 USD per person

It is also possible to make a transfer booking from St. Thomas, on request with your Holiday Planner.

RENT A CAR

In the BVI, the rule is to drive on the **left** side of the road, but all the steering wheels are on the left side of the vehicle, which can be surprising at first. Local drivers tend to be friendly with passer-bys or fellow drivers, so don't be surprised by frequent stops without a warning. With that in mind, be careful to leave enough space between cars if you are driving.

There are a couple of rent-a-car companies on the island, our Customer Service would be happy to help you arrange for a pick-up and drop-off directly at the reception:

Hertz hertz.com Avis avis.com





THE MARINER YACHT CLUB HOTEL


Located at the Sunsail base, the Mariner Yacht Club Hotel invites you to stay a few days on land. All rooms are fully equipped with air-conditioning, refrigerator and coffee bar. Obtaining basic cable TV and local phone service is still in progress after the renovation. To book your stay at the Mariner Yacht Club Hotel, or for more information regarding pricing and availability, please speak with a Sunsail Vacation Planner or request a room online.

Check in is officialy at 14.00, and check-out of the rooms is 11.00.

AMENITIES

- Free Wi-Fi available throughout the Mariner Yacht Club and Marina
- Swimming pool with lounge chairs and umbrellas
- Lounge area
- Meeting rooms and dining areas available for reservation for private events.
- Yoga Schedule a private yoga class on the deck by the pool
- Amara Spa A beautiful sanctuary within Tortola base, always ready to help one relax into holiday mode. Find out more about the spa online: amaraspabvi.com









CHECK IN PROCEDURE

Charters can start and finish on any day of the week and all charters commence at 18:00 on the first day (or 12pm for **early boarding**) and finish at 11:00 on the last day for bare boat, and at 09.00 for flotillas.

Please come to our Reception for check in:

- You will receive the basic information about the base.
- Prepare your credit card for the security deposit.
- Provide the reception with your telephone number so you can receive further details.

All the paperwork you will require for your BVI sailing holiday is found onboard. In case of your planned visit to the US Virgin Islands, please contact the base or your Holiday Planner at least two weeks in advance.

BOAT BRIEFINGS

A briefer at the base will give you detailed, technical explanations and advice about the boat. Take advantage of his / her presence by going over all of the boat's equipment, following a briefing sheet he / she will provide. This usually takes about 1 hour.

The boat briefings are scheduled on check in. Please make sure only the skipper and first mate are present while wearing a face mask.

CHART BRIEFING

A good chart briefing will give you a better insight into BVI, to find out more about each island and rules and regulations. Briefings are now available online. We ask the guests to view both area and safety briefings before arrival in order to get the best information about the region.

WHAT TO DO WHILST WAITING FOR YOUR BOAT

- Provisioning
- Explore Road Town
- Take an island tour
- Explore the beach with a taxi or island tour
- Discovery scuba dive
- Visit the spa
- Relax by the pool
- Have lunch in one of our restaurants

PROVISIONING

If you have pre-ordered provisioning for your boat, please check your order is complete. You can order here: bvistore.sunsail.com, just please note that it should be done at least two weeks prior to your embarkation and make sure you selected the right Sunsail base.

You can also stock up on-site:

Rite Way shop - 5 min walking distance

- open Sun-Thu from 06:30-21:00


OneMart - 10 min walking distance

- open from 7:00 - 22:00 daily

Bobby's - 10 min driving distance

- open from 7:00 - 24:00 daily

After choosing the goods you will need for your charter, the shops offer delivery to the boat. Make sure to give them a correct time of delivery, boat name and dock where it can be found. Also consider that you will not find any supermarkets on the islands, so make sure you have all the provisions you need.



RESTAURANTS

Choose one of the three restaurants in the base to relax:

Charlie's - lunch and dinner (open from Oct 2021) 12:00-15:00 18:00-21:30 - serving breakfast from Mon-Fri

Island Roots market - coffee and sandwiches 07.00 - 15:00

Mariner Yacht Club - on site or delivery to yacht

Breakfast 07:00-11:00 Lunch 11:00 - 14:00 Dinner 16:00 - 20:00

Pool bar - Friday and Sat 12:00 - 21:30



Weekends are the busiest time in the base, so we kindly ask for some patience. The base is constantly looking to improve their product and service, and we are looking forward to future upgrades in restaurants, online stores and new utilities, which are coming soon.

ISLAND TOUR

Island tours can be arranged for everybody looking to learn a little bit more about Tortola.

Find out more details about it from our Customer Care at the reception.

There are also a couple of great beaches on the Tortola island that one can visit before boarding, or while doing the island tour, closest one being Cane Garden Bay.

DISCOVERY SCUBA DIVE

It is possible to do a discovery dive in the near proximity of the base with different companies. Customer Service can help with that if you'd like, just make sure you have your certification with you.





SKIPPERED CHARTER

The skipper's time is booked from 12:00 to 12:00 for early boarding starts. If your boarding is 18.00, you will meet your skipper at 8.00 the following day, unless specifically requested.

The skipper is responsible for the safety of the yacht at all times. The skipper is not permitted to dive with you, nor leave the vessel overnight and must have his/her own cabin. The skipper must conduct a safety brief with you before leaving the dock regardless of the duration of his/her contract with you.

If you hired a skipper for less than full duration of your charter, he/she is still required to give you a thorough briefing on all aspects of the yacht and dinghy in addition to assisting you with planning an itinerary for the trip and advising you how to contact the base, the return to base procedures and the emergency assistance procedures. It is suggested that you view the chart briefing online that will be supplemented by the skipper during his/her time with you on the yacht. It is also suggested that you make it clear what exactly you want to cover: anchoring, docking, etc.

The skipper will be required to give you as much information as you require concerning the yacht and its systems, sailing skills and navigation in general. For one-day check out skippers, it is the client's responsibility to get the skipper back to the base. If you prefer not to come back to the base you must pay for his/her expenses (ferry, taxi, etc.) to get him/her back to the base. The average tip for a skipper is 15 to 20 percent of the skipper's fee. This is, of course, at the client's discretion.

LUGGAGE STORAGE

A storeroom is available at the base which can be used to store luggage while waiting for you yacht to be ready. The room is never locked and Sunsail cannot take responsability for any eventual damage.

COOL BOXES

Each boat has a cooler onboard, at no additional charge.

BARBECUE

All our boats are equipped with a barbecue. The use of a charcoal BBQ in marinas is strictly prohibited, so please be mindful.

MUSIC

All our yachts have Bluetooth capability, so you can listen to music from your mobile devices.

ELECTRICITY

The standard voltage on all yachts is 12 Volts. In order to use electronic equipment that is 110 Volts you will need an inverter suitable for use in a cigarette lighter. The yachts' 110V AC outlet is standard USA 3 pin outlets (can also take 2 pin USA plugs).

All our catamarans have a generator, so 110V AC is available while plugged into shore power, and while the generator is running. You may rent an inverter through your Holiday Planner.

DINGHY SAFETY

We are counting on our guests to be mindful of the dinghy, and keep it safe. There are no safety issues around the islands so no lock and key are provided.

ICE

Ice is available in the base, each boat gets 2 bags of complimentary ice. More is available from Customer Service for a fee.

MOBILE PHONES

Your cellular phone may work when in the BVI, so please check with your service provider for coverage details and call costs. You will need to activate international roaming on your contract.

REFUELING

Your boat's tanks will be full on takeover of your charter yacht.

On the end of your charter, it isn't necessary to go to a gas station, that is done by the base staff after your return. The fuel is then charged at the reception.

CURRENCY EXCHANGE AND CREDIT CARDS

USD is the currency used throughout the British Virgin Islands and credit cards are widely accepted except in smaller establishments.

US Banks are situated in Road Town, Tortola and Spanish Town, Virgin Gorda and operate under normal banking hours, 9:00 - 14:00 Monday - Friday. Local banks on Tortola include First Caribbean, Banco Popular, Scotia Bank and First Bank.

ATMs are limited. Please bring the cash you will need for your entire stay.

Visa and Mastercard are accepted by most restaurants and hotels, as well as by local stores and supermarkets.

YACHT DAMAGE WAIVER AND SECURITY DEPOSIT

It is possible to purchase a Yacht damage Waiver from your Holiday Planner. In case of eventual damage, it protects you from being fully responsible. Upon arrival to the base a security deposit will be reserved on your credit card. In case of unlikely damage, Sunsail obtains the right to charge a repair fee.

SAIL CARIBBEAN DIVERS

Our partners can be found in a little house next to C dock, offering diving equipment, kids life jackets, fishing licences and souveniers.

Find out more about their services online: sailcaribbeandivers.com

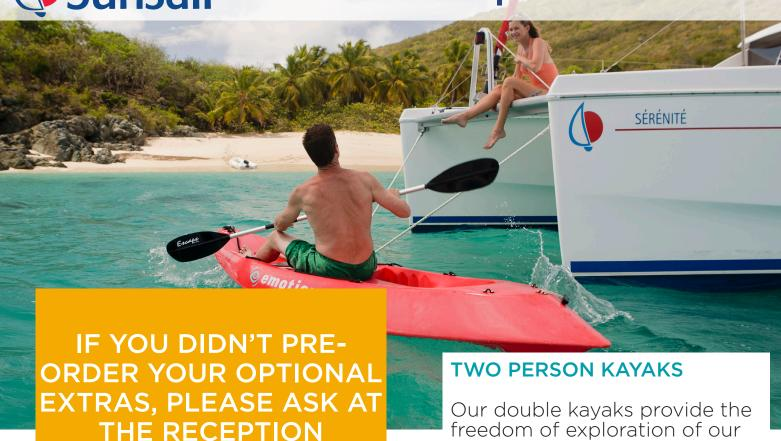


BEFORE SAILING OUT OF THE BASE

- Please ensure you have all the galley equipment and bedding you require as per your check in inventory list.
- Make sure snorkelling fins fit. In case you need different sizes, you can help yourself from the box next to Charlie's, or ask the Customer Service. We recommend you bring your own childrens sizes gear.
- Make sure the fuel/water tanks are full.
- Make sure you have your cruising permit and national parks ticket on board.
- Make sure you are well provisioned and have enough cash.
- Ensure you have kids life jackets, as we have a limited supply. You can rent some from Sail Caribbean Divers, next to dock C. If you have your own children's life jackets we would encourage you to bring it along.
- Call the Dock Master on Ch. 12 VHF to announce your departure or get help while sailing out if needed.
- Ensure you have your departure transfers arranged with the transfer company.



Optional Extras



STAND UP PADDLE BOARDS (SUPs)

SUPs are a great way to explore our coastline and beaches. They are light and easy to manouver which makes them the ideal tool to find your very own private spots.



bays and beaches.

NOODLES AND FLOATIES

Catch a break from swimming and float away while sipping a Caribbean cocktail.



ENJOY A CAREFREE HOLIDAY... ON THE WATER

WHEN YOU RETURN TO THE BASE

RETURN TO BASE PROCEDURE

- Please empty all holding tanks and bilges before returning to base.
- Prepare your lines and fenders.
- Call Sunsail base about 15 mins before arriving on VHF ch 12 in order to get instructions for docking. If you need additional help, the dock master can arrange for assistance in docking the vessel.

BEFORE YOU LEAVE YOUR BOAT

Before disembarkation you will be met with a debriefer. It is done to let us know if you have encountered any problems with the boat or broken anything during the trip, so we can rectify any problems for the next charter.

Please ensure:

- Sunsail questionnaires are now sent directly to guests via email, so please make the time to fill them out.
- Any equipment hired from a 3rd party should be returned to the supplier.
- Sheets and towels are placed in pillow cases and left inside the boat.
- All rubbish has been bagged and left on the dock.
- If you have any unopen containers of food, you can leave it on the table. It will be divided between the staff in need.
- Any snorkelling gear or lifejackets are left in the boat.
- All personal possessions have been removed; please check thoroughly as items are often left onboard, and shipping it back may prove difficult.
- All hatches are closed.
- The keys have been left in the chart table.





USEFUL INFORMATION

NON-SAILING ACTIVITIES

Restaurants and Tipping

As well as the three restaurants on the base, there are numerous options a short taxi ride away from the base, in Road town. Most restaurants within the BVI close at 22.00, so make sure to leave enough time for dinner.

During low season (mid August to beginning October) all of the restaurants are closed, so you should provision accordingly. This would be a perfect time of year to enjoy a BBQ off the back of your boat.

For more information on restaurants in Tortola, Virgin Gorda, Anegada, Jost van Dyke and other islands please speak to our base team who will be happy to provide information and recommendations.

Tipping is standard and expected in all restaurants / bars and for other services undertaken during your vacation. The rule of thumb is generally 15-20% of the amount charged. Some establishments automatically add this onto the bill, so make sure to read it closely.

Fishing

Fishing equipment can be added to your Sunsail Charter, so make sure to inquire about it with your Holiday Planner.

Vessel registration is required for any boat wanting to fish in the BVI, we offer this on all of our catamaran fleet in Tortola.

In addition to the vessel registration, a personal fishing license is required for any adult fishing in the BVI's. Sunsail diving and fishing equipment partner, Sail Caribbean Divers, has provided this Fishing License Application for your convenience. The cost is \$65 USD per person and permits are valid for 1 month. Please email your application at least 2 weeks in advance of the charter to allow for adequate preparation of your licenses.

You will be able to pick up your fishing permit and sign-out your equipment at Sail Caribbean Divers, in the hut next to C dock, when you arrive at the base.

Please note that you may not fish in the National Parks, and unless fishing well offshore, fish should not be eaten due to Ciguatera poisoning. No spear fishing is allowed.

Diving and Snorkelling

BVI's have a range of interesting diving spots, like the sunken RMS Rhone, or Willy T, staged with pirates' skeletons performing daily activities. Artificially created dive sites like this are provided by Beyond the Reef non-profit foundation. One can donate to their cause in the base and find more information online: 1beyondthereef.com

It is not permitted to dive independently. Rendezvous diving is advisable, which can be booked through local operators on the islands. SailCaribbean have an office on our base – they are a PADI 5-star IDC centre offering rendezvous diving at various points throughout the BVI, for certified and non-certified divers. Sailcaribbeandivers.com

Swim Safe

Swimming is often a fun and important part of a vacation. However local rules, flag systems, currents and where swimming may be permitted, can be different and vary from country to country. We strongly recommend that you and all your crew read through our 'swim safe' information before you travel. Unfortunately even the strongest of swimmers can get into difficulties. The information on our website covers children, your surroundings, looking out for others, and not overestimating your own ability. Snorkel vests, Life Jackets and Diver Down flags are all available on board.



MOORING TIPS

Most overnight stops in the BVI will be at mooring buoys/anchor as opposed to alongside guays. There is a color system for buoys and flags in the national parks which is as follows:

White balls with a blue stripe - for overnight stays, \$30 USD; first comes, first served.

Blue balls - for dinghies only. There is a rope between two blue buoys which you are supposed to use when tying your dinghy.

Yellow balls - for diving boats only.

Red small buoys - for day stays only, 90 minute top.

Red large buoys - Boatyballs.

Boatyballs are new, large and red balls that one can book online on boatyball.com, for the day of the arrival. They usually get filled up by 9am, and their price is 40\$ USD. Do not pick them up unless you have a reservation.

In the Baths marine park, there is a color flag system that you need to respect:

Red flag - do not go into the water

Purple flag - jelly fish

Yellow flag - caution, strong swimmers only

The National Parks Fee and your Cruising Permit have already been prepared on your yacht before your arrival. In the case you are entering a park on foot, make sure to take it yith you to avoid double- payment. An environmental and tourism levy of \$10 USD per person (3 years & older) will be collected on arrival at the ports of entry.

Make sure not to drive over a mooring buoy when leaving and do not anchor or fish in marine parks in order to avoid any fines. It is also not allowed to try to save a spot on buoys with a dinghy.

The area changes rapidly, due to rebuilding efforts from the Irma. One way to keep on top of things is to visit by itraveller.com for any updates. Marinas usually have good web sites, and even better maintained Facebook sites to check for current information while in the region. Don't forget to hail any marina on VHF ch. 16 on approach to get instruction and assistance.

WE OFFER RYA
SAILING COURSES
ALL YEAR ROUND.
WHETHER YOU ARE
A COMPLETE
BEGINNER OR JUST
WANT TO GET
QUALIFIED, WE
HAVE THE COURSE
FOR YOU

For more information about our sailing school, please contact your local sales office:

Email: sales@sunsail.com Visit: sunsail.co.uk/sailing-schools



RYA COURSES

RYA Day Skipper RYA Competent Crew

WHY LEARN WITH US?

With our professional RYA instructors and stunning sailing area, BVI's are a reat place to get qualified. Plus, learning about the best places to sail to will leave you ready for your very own charter the next time around!



SAILING AREA RESTRICTIONS

Not all Sunsail sailboats are permitted to sail into the USVI. If you wish to sail into the USVI you must be a US citizen, resident, or have a US Visa which has to be obtained before arrival in the Caribbean. You must also submitt a request ahead of time, if you wish to sail to the USVI, since it is outside our 4 hour guarantee area.

If sailing to Anegada, be aware that we do not provide for the 4 hour guarantee service there.

NIGHT SAILING

Night Sailing is not permitted; you must be moored at least one hour before sunset at all of our locations.



PREVAILING WINDS

Prevailing winds in the BVI are always easterlies, from November to January north-easterlies, 15 to 20 knots in strength. By June the wind generally shifts to the SE at 10 to 15 knots. During September & October the trade winds are at its weakest and the weather can be less settled.

WEATHER FORECASTS

You will be given a two-day forecast at the beginning of your charter. Additionally you can also check it here:

Internet windy.com; windguru.cz; windfinder.com; sailflow.com

Radio FM 92,3 on the hour

VHF WAH on Channel 85 at 6:00 (simultaneously on 4357 repeat)

HURRICANE SEASON

The official hurricane season starts on 1 June and ends 30 November. Information on tropical systems is available from many sources 4 - 5 days before these weather conditions are experienced in the BVI. CNN Weather Channel, the Office of Disaster Preparedness and the radio stations all issue regular updates on any tropical disturbances. Additional information can be obtained via the internet.

SAILING LICENSE

Although no sailing licenses are required for cruising in the British Virgin Islands, you will be required to show a valid sailing certificate upon check in to be permitted to board.



4 HOUR BREAKDOWN GUARANTEE

We want to make sure your sailing vacation is fun, memorable and successful. So if you have any problems during your yacht charter, please call us and we'll sort them out within 4 working hours from your call. Check out more details online.

IT COVERS

Engine Transmission Windlass Sails

Standing and running rigging

Battery and alternator

IT DOESN'T COVER

Electronics and Generator

VHF

Refrigeration

Air conditioning

CD player

Marine toilets

Water pump

Dinghy and outboard

Depth and speed instruments

Note: Breakdowns occured outside the defined sailing area and hours (8am-5pm), problems due to user negligence, bad weather or force majeure are not covered.







No matter what size yacht you buy, our Ownership Benefits are the same for everyone!

- Guaranteed income of 9% annually, regardless of charter activity
- Owner's use of up to 12 weeks per year
- Access to other yachts or sister ships at destinations worldwide
- Zero operating, insurance or maintenance costs
- Professional maintenance by Sunsail included at no charge
- A dedicated owner care team for your vacation planning and assistance

INTELLIGENT YACHT OWNERSHIP.

Get more information on sunsailyachtownership.com or in the BVI base!

SUSTAINABILITY

As passionate sailors, we want to look after the beautiful oceans and wildlife. It's all about the little things, which collectively make a big difference. Here's a few tips on how to minimise your footprint when sailing:

Never throw anything into the sea.

- Use holding tanks in marinas and at
- anchorages. Empty them when at least two miles from the nearest land. Be careful while anchoring.
- Do not collect any coral or shells
- from the beach or the ocean.
 Avoid any accidental
- spills into the sea when refueling.

- Turn off electricity.
- Minimise plastic.
- Take short showers.
- Buy local.
- Use eco-friendly and fair-trade products.
- Recycle and reuse.
- Sail! Use less motor.

To learn more about our sustainability activity and work with charities around the world, from protecting the local marine life, to introducing local recycling programmes, visit sunsail.co.uk/sustainable-tourism.

EMERGENCY CONTACTS

We always recommend calling the base first in case of any incidents. However, there are a couple of contacts we would like our guests to keep handy:

Emergency VHF ch. 16

999 or 911 for emergency Police, Ambulance or Fire

Police 00 284 494 3822 or 311 (for non-emergency)

001 800 494 TIPS for anonymus tips

Ambulance 00 284 494 3497 Dr. Orlando Smith Hospital (Tortola)

VISAR 001 284 499 0911 767 (from BVI) VHF 67

VIrgin islands Search And Rescue

YOUR SAFETY

Please locate your safety card when you get onboard & ensure that all crew read it before leaving the marina. If you cannot find it, then please contact reception who can provide a replacement. Although you have watched the online safety briefing before leaving home, we recommend that you all rewatch the video before leaving the dock. This can be done on your own devices using the QR code.

We care a lot about your personal safety, so please read more about these topics in the safety card:

- Accidents & Illness
- Be Aware & Safe
- Swimming & Beach Safety
- Alcohol & Drugs







MARINE ANIMALS

Jellyfish

There are many species of jellyfish in the cruising area and there have been several instances where clients who have been stung by jellyfish have required hospital treatment. If you have allergies, it is advised to wear stinger suits or refrain from swimming.

If you are stung

- Immediately exit the water and apply copious amounts of vinegar to the affected area.
- Pour vinegar over the tentacle before attempting to remove it with tweezers.
- Do not try to rinse it off with fresh water and DO NOT RUB!
- You can then immerse the affected limb in hot salt water or apply a hot compress and antihistamine cream.

Generally the affected area will usually only be a minor irritation, similar to a bee sting and the sting area is normally itchy. Should you start to experience any additional symptoms you should contact the base immediately for help and advice on where to seek medical assistance.

Coral stings and cuts

People get more injuries from fire coral (bright orange), than from anything else, so it helps to wear protective footies and gloves. Avoid touching any type of coral it is very delicate and can easily break.

Cuts and abrasions caused from coral have a high risk of infection, so thoroughly clean the wound as soon as possible and apply copious amounts of vinegar and immerse in hot water or apply a hot compress. Avoid swimming afterwards.

Sea Urchins

Sea urchins are not poisonous but their spines are very painful if touched or stepped on and will normally break off if attempting to pull them out with tweezers.

Hot water is again the best treatment and leaving vinegar-soaked cloth on the injured spot, so the spines get out.

Manchioneel Trees

Recognised by their tiny apple-like fruit, yellow or yellow-green in color. DO NOT eat the fruits or even sit underneath the tree in the rain. They grow along the shore and their toxin causes rashes and, in extreme cases, death.





Fish and Ciguatera

Ciguatera is caused by a neurotoxin which is only present in reef fish. There is no telling if fish are contaminated, so best avoid eating reef fish and stick to deep water fish, like swordfish, dolphin, tuna and wahoo.

Symptoms include tingling of the lips, mouth and tongue, itching skin, fever, chills, muscle and joint aches, weakness, vomiting and diarrhea. Seek medical attention immediately.

If you happen to be stung by a fish immediately exit the water and treat with hot water. You may require a tetanus injection.





LIONFISH ALERT!!

Pacific lionfish are an invasive specias, destroying the coral reefs and very agressive. If stung, get out of the water, apply the hottest water tolerable, and call VISAR.

Although, venomous, the flesh of the fish is not poisonous, so The Conservation and Flsheries Department is encouraging people to make it their next meal, so to help keep their populations at bay.

If you see the Lionfish, try and place a marker, record the location and depth and contact the Department of Fisheries at **001 284 494 34 29**, or one of local dive operators. You can also visit them on byidfd.org.

SUGGESTED ITINERARIES

10 NIGHTS ROUTE

DAY 1

Soper's Hole, Tortola

DAY 2

Great Harbor, Jost van Dyke

DAY 3

Cane Garden bay, Tortola

DAY 4

Trellis bay, Tortola

DAY 5

Gorda sound, Virgin Gorda

DAY 6 and 7

Anegada

DAY 8

Cooper island, Manchioneel Bay

DAY 8

The Bight, Norman island

JOST VAN DYKE

SOPER'S HOLE

ST. JOHN USVI

GREAT HARBOR

CANE GARDEN BAY

DAY 10

Road town, Tortola



7 NIGHTS ROUTE



Manchioneel Bay, Cooper Island

DAY 2

Virgin Gorda Yacht Harbor

DAY 4

Settling Point, Anegada

DAY 5

Scrub island

DAY 6

Diamond Cay, Jost Van Dyke

DAY 7

The Bight, Norman island

DAY 8

Road town, Tortola



5 NIGHTS ROUTE



The Bight, Norman Island

DAY 2

Manchioneel Bay, Cooper Island

DAY 3

Leverick Bay, Virgin Gorda

DAY 4

Scrub Island Resort and Marina

DAY 5

Great Harbour, Jost Van Dyke



DESTINATION SPOTLIGHTS

We have divided and color-coded our sailing region into six areas enabling you to see the time it will take under normal conditions to reach those cruising areas from the base on Tortola. Choose where you want to head to and the places you must visit in each cruising ground.

These charts and the information provided are a guide only and does not replace navigational charts and pilot books.

CHAPTER ONE

1 - 2 and half hours sailing from the base

CHAPTER TWO

3 - 4 hours sailing from the base

CHAPTER THREE

3 - 4 hours sailing from the base

CHAPTER FOUR

4 - 5 hours sailing from the base

CHAPTER FIVE

5 - 6 hours sailing from the base


CHAPTER SIX

8 - 9 hours sailing from the base









CHAPTER ONE

SALT ISLAND

Best know for the famed Wreck of The Royal Mail Steamer Rhone, Salt island makes a great daytime stop to explore the famous sunken vessel. You can pick up a National Parks Mooring Ball and dinghy over to the wreck.

RMS Rhone is a fantastic dive, but also great for snorkelling in clear weather, expect to see a range of life there, from the pair of resident barracuda, turtles and, if you're lucky, you may even spot a reef shark cruising by. Alternatively, if you'd like to venture onshore you can explore the three evaporation ponds, once an important source of salt for the ships of Her Majesties Navy.

1 - 2.5 HOURS FROM THE BASE



FACILITIES & SERVICES	COMMENTS	FACILITIES & SERVICES	COMMENTS
Swing moorings	National Park buoys available over the Rhone. Daytime only.	Wi- Fi	X
Docks	X	Provisioning	X
Ice and Water	X	Trash	X
Fuel	X	Taxi	X
ATM	X	Shops	X
Restaurants & Bars	5 X		

NORMAN ISLAND

Steeped in Pirate history, Norman Island is the perfect stop for yachtsmen seeking adventure and maybe even a little buried treasure! Visit the infamous Willy T bar for an evening of fun, or seek shelter from the Bight's noise on anchor or on Kelly's cove mooring buoys nearby.

Snorkel the caves at Treasure Point and you're likely to see a vast array of marine life, rumoured to be the spot where

pirates hid their bounty, snorkel along the mouths of the four caves and you'll spot an abundance of small colourful fish. If all the balls are taken, move along to Privateer Bay where you can anchor or pick up one of their balls and dinghy back.

FACILITIES & SERVICES	COMMENTS	FACILITIES & SERVICES	COMMENTS
Swing moorings	✓ White in the Bight.	Wi-Fi	in bars.
Docks	Dinghy docks in the Bight and Willy T's.	Provisioning 🗸	Around 5pm the supply boat Deliverance makes the rounds.
Ice and Water	Ice in the Bight restaurant and grill.	Trash 🗶	
Fuel	X	Тахі 🗶	
ATM	X	Shops 🗶	
Restaurants & Bars	S	No anchoring!	

COOPER ISLAND

The main bay anchorage on Cooper Island is Manchioneel Bay, and home to the beautiful Cooper Island Beach Club. There is a beach club, a rum bar, a coffee shop, a bakery and a great boutique.

At the other end of the bay is Cistern Rock, a great snorkel spot, dinghy over and tie to the dinghy line or swim across and back keeping an eye out for the many resident turtles.



FACILITIES & SERVICES	COMMENTS	FACILITIES & SERVICES	COMMENTS
Swing moorings	✓ White & Boaty Balls.	Wi-Fi	In the beach club.
Docks	Dinghy docks available.	Provisioning	X
Ice and Water	Ice at the main bar, no water.	Trash	X
Fuel	X	Taxi	X
ATM	X	Shops	✓ Bakery and boutique.
Restaurants & Bars	Cooper Island Beach Club: cooperislandbeachclub.com	No anchoring!	

PETER ISLAND - FORBIDDEN TO ENTER UNTIL FURTHER NOTICE!

Privately owned island and home to the luxurious Peter Island Resort and Spa, currently under extensive reconstruction due to extensive damage from hurricane Irma in 2017.

One can also dive to the legendary Willy T's in Key Bay, Peter Island, thanks to **Beyond the reef foundation**. The non-profitable organisation requests that a donation of \$5 USD be made by those who explore the wreck or their "shark planes", money which goes towards local children's swim programmes. Learn more about them online:

1beyondthereef.com

LITTLE HARBOUR

A great spot, well protected bay with good holding, you can anchor and swing or take a line ashore. This quiet bay is great to sit and relax, watch the frigate birds dive for fish and enjoy the sunset and stars at night.

GREAT HARBOUR

Well protected anchorage, with numerous mooring balls available, making it a great straight-forward mooring.

DEADMANS BAY


A beautiful cresent bay of white sand, aptly named after the 15 misbehaving pirates who tried to swim here after being marooned on Dead Chest island by Blackbeard himself.





This is a great stop in calm weather, plus the grassy sea bed means the bay is home to numerous resident turtles.

FACILITIES & SERVICES	COMMENTS	FACILITIES & SERVICES	COMMENTS
Swing moorings	X	Wi-Fi	X
Docks	X	Provisioning	X
Ice and Water	X	Trash	X
Fuel	X	Taxi	X
ATM	X	Shops	X
Restaurants & Bars	X	Can be choppy	, anchoring only.







JOST VAN DYKE

The large high island of Jost Van Dyke is well know through the BVIs for its lively bars including The Soggy Dollar and the world famous Foxy's, so you'll be sure to have a memorable time visiting this island.

WHITE BAY

Aptly named for its beautiful stretch of white sandy beach, perfect for a daytime stop, this busy bay hosts numerous fun beach bars and restaurants. Perhaps the most famous being Soggy Dollar Bar, the bar that invented the BVI national drink the painkiller, a delicious creamy rum drink. The bar coined its name from the soggy state of the dollar bills used to pay for drinks after swimming ashore from an anchored vessel. Soggy Dollar also has a great range of bar food and snacks and a wonderful boutique with loads of Soggy Dollar memorabilia, clothing and accessories, all packaged into dry bags for an easy swim back to the boat! Make sure to check out their webcam and app, or buy drinks for your frinds in advance.

Next door is Hendo's Hideout, who serve fantastic food and drinks, and also well worth a visit is Gertrudes Beach Bar, a fun honesty bar serving tasty American Cuisine. On the eastern side of the bay is a floating spa, made from salvaged lumber from around the BVI following the passage of hurricane Irma.

Arriving to White bay, keep an eye out for the two reefs at each end and stick to the markers to avoid grounding

GREAT HARBOR

One can easily spend an afternoon strolling down the beachfront visiting the various bars, boutiques and restaurants. Make sure to arrive relatively early, although there are many mooring balls, they fill up fast! Take the dinghy ashore and have an explore. Make sure to visit Foxy's, serving up great food and cocktails, their Friday and Saturday Beach BBQ is well worth a try and they often host fun events, their New Years Eve party being the best of them all.

A must for any foodie is Corsairs, Great Harbour's coolest Beach Bar and Restaurant, plus their absinthe bar and jungle juice is well worth a sample. There are also some great local bars and restaurants along the beach front.

LITTLE HARBOR

This quiet bay is a great spot if you fancy something a little calmer than the lively atmosphere of Great Harbour. Sit and relax on the boat and watch the frigates flying overhead. Dinghy ashore and you'll find the characterful Sydney's Peace and Love, honesty bar and restaurant that serves up tasty local cuisine, and you can mix your painkillers as strong as you like!

Next door you'll find Harris' Place Restaurant and Bar, known as the home of the 'all you can eat lobster', and across the bay there is the fabulous Abe's By The Sea Restaurant, a quintessential local restaurant serving up great fresh lobster and a large selection of local dishes, with Pig specials on Wednesdays.









DIAMOND CAY, LITTLE JOST VAN DYKE

This makes a lovely day anchorage or overnight spot if you're after some quiet, there are several mooring balls here and its never usually too crowded. Ashore you will find Foxy's Taboo Bar and Restaurant, a really fun spot serving up tasty lunches and dinners. A small hike away you will find the bubbly pool. Bring drinks and enjoy in the waves crashing into the pool. Across the bay there is BLine Bar, a ramshackle Caribbean beach bar with tonnes of character.



FACILITIES & SERVICES	COMMENTS	FACILITIES & SERVICES	COMMENTS
Swing moorings	✓ White & Boaty Balls.	Wi-Fi	✓ At restaurants.
Docks	X Dinghy docks available.	Provisioning	X
Ice and Water	🗸 Ask in Foxy's Taboo.	Trash	X
Fuel	X	Taxi	X
ATM	X	Shops	X
Restaurants & Bars	Foxy's Taboo and B line.		

SANDY CAY

This is a picture postcard setting and perfect daytime stop for swimming, relaxing and exploring this tiny island. Sandy Cay is a National Park, gifted back to the BVI by Laurence Rockefeller. Let the botanical trail show you the way through the island, make sure to create a rock sculpture to add to the hundreds already on the beach, but watch out for the many resident hermit crabs scuttling around! Anchoring is the only way to get to the beach and there are no facilities.



SOPER'S HOLE, TORTOLA

A very deep harbor, situated between Frenchman's Cay to the south and Tortola. The port is an entry point for vessels and a ferry stop for those going to the USVI. This is also an ideal place to re-provision or re-fuel your yacht. Soper's Hole Wharf and Marina re-opened in December 2019, with a lot of hurricane damage still visible around the town.



FACILITIES & SERVICES	COMMENTS	FACILITIES & SERVICES	COMMENTS
Swing moorings	✓ White and boatyballs.	Wi-Fi	✓ In Pusser's.
Docks	Marina and dinghy docks.	Provisioning	✓
Ice and Water	✓ In the marina.	Trash	✓
Fuel	✓ In the marina.	Taxi	✓
ATM	X	Shops	✓
Restaurants & Bars	Pusser's in the marina.	Wind funnels t	hrough the channel.

CANE GARDEN BAY, TORTOLA

Known as one of the most beautiful anchorages in the islands, with a white sandy beach stretching the length of the bay and a backdrop of green hills climbing up to Sage Mountain and the rainforest. There are plenty of moorings in the bay, and on the northwest side of the bay is the Cane Garden Bay public dock where you can refill water and buy ice. The sea bed of sand and grass here means there's a chance to spot some of the resident turtles swimming by the yachts. Once moored, dinghy ashore and enjoy the beautiful beach and quintessential Caribbean bars, shops and restaurants here, as well as a rum distillery, Mr Callwood's, with free admission.



FACILITIES & SERVICES	COMMENTS	FACILITIES & SERVICES	COMMENTS
Swing moorings	✓ White & Boaty Balls.	Wi-Fi	at beach bars and restaurants
Docks	Dinghy and public docks.	Provisioning	at Bobbys supermarket just behind the beach
Ice and Water	✓	Trash	X
Fuel	✓	Taxi	X
ATM	X	Shops	✓
Restaurants & Bar	s 🗸		



CHAPTER THREE

3 - 4 HOURS FROM THE BASE

GUANA ISLAND (MONKEY POINT)

The delightful anchorage known as Monkey Point lies at the southern tip of Guana Island. Situated on the western side of the rocky outcrop that marks the southern extremity of the island, Monkey Point is an excellent day stop on red national park buoys for some good snorkelling.

White Bay on Guana now has mooring buoys available for overnight stops, giving the opportunity to enjoy the white beach. Just make sure to avoid the northernmost tip, as it is reserved for a private resort, and one is not allowed to go to their dinghy dock.

FACILITIES & SERVICES	COMMENTS	FACILITIES & SERVICES	COMMENTS
Swing moorings	✓ White and red NP balls.	Wi-Fi	X
Docks	Do not use the private dock!	Provisioning	X
Ice and Water	X	Trash	X
Fuel	X	Taxi	X
ATM	X	Shops	X
Restaurants & Bars	X	No anchoring i	in NP!

SCRUB ISLAND MARINA

This full service marina can accommodate 55 yachts and is part of the resort offering plenty of gourmet and pampering experiences. All resort amenities are open to visiting yachts, however there is a resort fee. Scrub island is well worth a visit if you fancy a day of relaxing around the pools or some pampering at the fantastic Ixora Spa.



A short dinghy ride away you'll find Diamond Reef, named after the rumoured lost diamond engagement ring, with an abundance of colourful fish and some of the best corals in the area.

FACILITIES & SERVICES	COMMENTS	FACILITIES & SERVICES	COMMENTS
Swing moorings	X	Wi-Fi	✓
Docks	\$2USD per foot off-season. VHF 74; scrubisland.com	Provisioning	Gourmet market & Cafe.
Ice and Water	✓	Trash	✓
Fuel	✓	Taxi	X
ATM	X	Shops	✓
Restaurants & Bar	s 🗸		

MARINA CAY

Marina Cay, nestled behind a reef and lying between the islands of Camanoe and Scrub, is easy to enter and provides visiting yachtsmen with good holding in an allweather anchorage. There are numerous mooring balls available, so anchoring to the northeast and northwest behind the mooring field is limited.



FACILITIES & SERVICES	COMMENTS	FACILITIES & SERVICES	COMMENTS
Swing moorings	√ White.	Wi-Fi	X
Docks	Fueling dock.	Provisioning	X
Ice and Water	X	Trash	X
Fuel	✓	Taxi	X
ATM	X	Shops	X
Restaurants & Bars	Pusser's will NOT be opening again.		

TRELLIS BAY

Trellis Bay has an eclectic group of shops, restaurants and fun things to do, there is a funky artist culture/community reminiscent of the '60s or '70s here, but the bay is probably most well known for the fantastic Full Moon parties they host.

A lot of hurricane wrecked private boats are onshore here, but it somehow has only added to the charm of the place. There are a few moorings balls available, and the bay is usually relatively quiet, that is unless there's a full moon party, and it would be recommend to arrive in plenty of time to ensure a spot.

FACILITIES & SERVICES	COMMENTS	FACILITIES & SERVICES	COMMENTS
Swing moorings	√ White,	Wi-Fi	X
Docks	Dinghy docks available	Provisioning	X
Ice and Water	X	Trash	X
Fuel	X	Taxi	✓
ATM	X	Shops	✓
Restaurants & Bar	s 🗸	Mind the depth	



THE DOGS

West Dog, Great Dog, George Dog and Seal Dog are situated a couple of miles west of Virgin Gorda, named for the barking sound from the seal population that used to inhabit these islands long ago. The Dog islands are all in a protected area of The National Parks Trust and they make lovely daytime stops when headed up the islands. It's best to visit The Dogs during good weather as they are open to the swell more than many other areas of the BVI.

There are numerous anchorages on these islands, the west bay on Great Dog, know as 'The Chimney' is a fantastic canyon that leads to an underwater arch, here you'll see a large variety of sea creatures and coral heads. The south side anchorage also has an extensive reef with over 100 yards of island coral to explore.

FACILITIES & SERVICES	COMMENTS	FACILITIES & SERVICES	COMMENTS
Swing moorings	National park balls.	Wi-Fi	X
Docks	X	Provisioning	X
Ice and Water	X	Trash	X
Fuel	X	Taxi	X
ATM	X	Shops	X
Restaurants & Bars	s X	Daytime only, v	visit in calm weather.





SPANISH TOWN

Here you will find The Virgin Gorda Yacht Harbour. The area experienced severe damage during Hurricane Irma, but is still the hub for shopping and yachts for the island. Follow the navigation markers in and contact the harbourmaster via VHF Ch 16. The marina offers numerous facilities.

A walk along the road or a short taxi ride away you'll find the restaurant and cocktail lounge 'Coco Maya'. Offering a fantastic range of asian fusion tapas dishes and excellent cocktails situated on the beach front, this is a great spot for sundowners. If you have time, take a taxi and explore the island. Climbing up towards Gorda Peak you'll come to Hog Heaven, a neat little roadside bar and restaurant with stunning views across the North Sound. In case the flags in the Baths are other than yellow, from here is a nice spot to visit.

FACILITIES & SERVICES	COMMENTS	FACILITIES & SERVICES	COMMENTS
Swing moorings	√ White.	Wi-Fi	✓
Docks	Marina \$2 USD per foot; vgyh.vg	Provisioning	✓
Ice and Water	✓	Trash	✓
Fuel	✓	Taxi	✓
ATM	✓	Shops	Bank, drug store, dive shop.
Restaurants & Bars	s イ	Follow the char	nnel markers!



THE BATHS

It is essential that during your trip you include The Baths. An unusual formation of granite boulders, where the sea washes-in between the huge rocks, and large pools have been created where shafts of light play on the water. The beach next to The Baths is white and sandy and has great snorkelling. Finding a trail behind the beach that leads through the boulders to Devils Bay is a special experience.

Make sure to obey the colored flags system for swimming. If the flag is anything but yellow, the Baths can be visited on foot or taxi from other locations. There is a dinghy mooring system and from there it is an easy swim ashore along a swim line. There is also a Poor man's bar next to the start of the trial and a great Restaurant and Bar at 'The top of The Baths' with fantastic views over the bay, a couple of souvenir shops and even a swimming pool.

FACILITIES & SERVICES	COMMENTS	FACILITIES & SERVICES	COMMENTS
Swing moorings	National park balls.	Wi-Fi	X
Docks	Dinghy can be left on white tall buoys.	Provisioning	X
Ice and Water	X	Trash	X
Fuel	X	Taxi	From Spanish town or Leverick bay.
ATM	X	Shops	X
Restaurants & Bar	S 🗸 Poor man's bar.	No anchoring!	

CHAPTER FIVE

5 - 6 HOURS FROM THE BASE



BITTER END YACHT CLUB, NORTH SOUND

The Bitter End Yacht Club offers a full state-of-the-art Marina and facilities. Facilities include restaurants, a ferry service (that can pick up guests from and/or drop them off at Leverick Bay or Saba Rock), water sports (Hobie Cats, Windsurfing, Kiteboarding, SUPs), beach games, comfortable beach seating (hammocks, loungers, and beach umbrellas), shops for provisioning, and a lovely boutique. Definitely worth a visit.

FACILITIES & SERVICES	COMMENTS	FACILITIES & SERVICES	COMMENTS
Swing moorings	White.	Wi-Fi	✓
Docks	Dinghy docks and marina: leverickbayvg.com	Provisioning	✓
Ice and Water	✓ In the marina.	Trash	✓
Fuel	✓ In the marina.	Taxi	✓ And island tours.
ATM	X	Shops	✓
Restaurants & Bar	s 🗸	Diverse resort ar	menities.



LEVERICK BAY, VIRGIN GORDA

Located at the northern end of Virgin Gorda, a large bay protected by islands and reefs all around. Though most of the bays and resorts in the North Sound were ravaged by hurricane Irma, the resort at Leverick Bay has bounced back quickly and now offers a great overnight spot for yachtsmen. Leverick also has perhaps the best selection of available water sports, you can hire jet skis, jet boards, stand up paddle boards, kayaks or SNUBA- all from the beach.

FACILITIES & SERVICES	COMMENTS	FACILITIES & SERVICES	COMMENTS
Swing moorings	√ White.	Wi-Fi	✓
Docks	Dinghy docks and marina: leverickbayvg.com	Provisioning	X
Ice and Water	✓ In the marina.	Trash	X
Fuel	🗶 In the marina.	Taxi	🗶 And island tours.
ATM	X	Shops	✓
Restaurants & Bars	s ✓	Diverse resort a	menities.

SABA ROCK, NORTH SOUND

Saba Rock is a tiny island sitting astride the channel to Eustatia Island, between the Bitter End on Virgin Gorda and Prickly Pear Island. The island is home to a bar/restaurant and small hotel.

This is also the perfect place to stop - the service station with technical support can help you with any questions. Be careful while approaching and stick to the channel marked.




FACILITIES & SERVICES	COMMENTS	FACILITIES & SERVICES	COMMENTS
Swing moorings	✓	Wi-Fi	X
Docks	X	Provisioning	X
Ice and Water	✓	Trash	✓
Fuel	X	Taxi	X
ATM	X	Shops	✓
Restaurants & Bars	s 🗸	Mind the approa	ach.



OIL NUT BAY -NOVA, VIRGIN GORDA

Oil Nut Bay has unveiled their hotly anticipated last stage of development, The Marina Village and Nova Restaurant. The new Marina provides a glimpse into the Oil Nut Bay lifestyle for day guests and overnighting yachts, as Oil Nut Bay is a private resort. Nova is the Marina's signature overwater restaurant, complete with a suspended pool, bar, overwater hammocks and daybeds.

FACILITIES & SERVICES	COMMENTS	FACILITIES & SERVICES	COMMENTS
Swing moorings	√ White.	Wi-Fi	✓
Docks	\$2 USD per foot, details online: oilnutbay.com	Provisioning	X
Ice and Water	Payable.	Trash	X
Fuel	X	Taxi	X
ATM	X	Shops	✓ Small souvenir shop.
Restaurants & Bars 🗸 High end.		Careful while passing Saba!	



SETTLING POINT, ANEGADA

Well worth the 11 mile sail from the North Sound, the island of Anegada, with its highest point just 28 feet above sea level is 11 miles long and fringed with mile after mile of beautiful sandy beaches. It is surrounded by Horseshoe Reef, home to many lobsters and conch shells, which is how the island has gained its reputation for fantastic fresh lobster dinners. There is one main anchorage on the island, Settling Point, which has a partially marked channel as you enter, so take care.

Anegada has loads of fun and interesting activities to enjoy, there are numerous car, Moped and Mini Mokes rentals available which are great for exploring the island. Spend the day exploring the island by land, the north shore boasts some of the BVI most spectacular beaches. Also, check out the salt pond in the centre of the island, home to many migrating birds, including the Caribbean flamingoes.

FACILITIES & SERVICES	COMMENTS	FACILITIES & SERVICES	COMMENTS
Swing moorings	White and some owned by Wonky Dog restaurant.	Wi-Fi	Yery poor signal.
Docks	Dinghy docks available.	Provisioning	X
Ice and Water	lce in the restaurants.	Trash	
Fuel	X	Taxi	✓
ATM	X	Shops	✓ Souvenirs.
Restaurants & Bars Known for lobsters.		Channel markers get moved a lot!	

ANEGADA SANDY BEACHES

With a huge reef surrounding Anegada, the best spots are found once you go for an explore. Moke or little cars are found in Settling point, or for those fancying a cocktail every now and then - there are taxi's and island tours.

For nature- lovers, there is an iguana habitat in the middle of the island, taking care of young iguanas and releasing them into the wild when big enough. Entrance is free.

Picture-perfect sandy beaches stretch mile after mile, especially on the northern side of the island, including North End, Loblolly, Anegada Beach Club and Cow Wreck beach. Make sure to bring snorkelling equipment, as fish life is abundant in the reef, and one can often see a reef shark or a sting-ray. This place is perfect for a whole-day lounging, cocktail-sipping day, so make sure you have at least one full day at disposal to get into the island-time, finishing off with a lobster dinner and joining in one of many local parties.











SHARE YOUR EXPERIENCE WITH US!

We'd love to hear all the adventures you had on the clear blue waters near our base!

Be sure to e-mail us all of your favorite moments or go online:

customer.care@thlmarine.com





